

# Circus LED

User manual





### English

Our products are subject to the Directive 2012/19/EU (Waste Electrical and Electronic Equipment - WEEE) and should at the end of their lifespan always be collected separately and brought to the appropriate collection point in your community or region.

### Norsk

Våre produkter er underlagt direktiv 2012/19/ EU (Waste Electrical and Electronic Equipment - WEEE) og skal etter endt levetid leveres til mottak for slikt avfall eller til en forhandler av slikt avfall

### Svenska

Våra produkter omfattas av direktivet 2012/19/EU (Waste Electrical and Electronic Equipment – WEEE) och skall vid slutet av sin livsångd alltid samlas in och levereras till återvinningsstation i din kommun eller region.

#### Deutsch

Unsere Produkte unterliegen der Richtlinie 2012/19/EU (Waste Electrical and Electronic Equipment - WEEE) und sollten am Ende ihrer Lebensdauer immer getrennt gesammelt und an einem entsprechenden Sammelpunkt in Ihrer Gemeinde oder Region entsorgt werden.

#### Suomi

Tuote kuuluu elektronisten laitteiden jätteenkäsittelyä (WEEE) koskevan direktiivin 2012/19/EU piiriin ja elinkaaren lopussa oleva tuote tulee toimittaa asiaankuuluvaan keräyspisteeseen.

### Eesti

Meie toodete kohta kohaldatakse 2012/19/ EU WEEE (elektri-ja elektroonikaseadmetest tekkinud jäätmete) direktiivi ning nad peavad olema eluea lõppedes eraldi kokku kogutud ning toimetatud piirkonna jäätmete vastuvõtupunkti.

### Nederlands

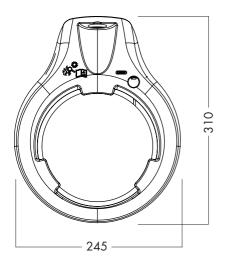
Onze producten zijn onderworpen aan de Richtlijn 2012/19/EU (Waste Electrical and Electronic Equipment - WEEE) en moeten aan het einde van hun levensduur apart ingezameld en naar het juiste inzamelpunt gebracht worden in uw gemeente of regio.

### Dansk

Vores produkter er underlagt direktiv 2012/19/ EU (Waste Electrical and Electronic Equipment - WEEE) og skal efter endt levetid leveres til modtagere for sådan type affald eller til en forhandler af sådan affald.

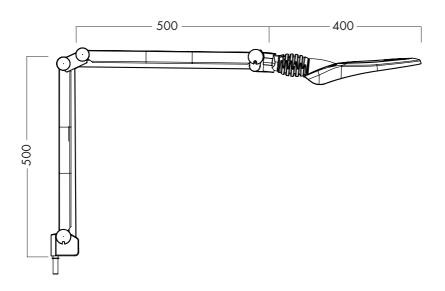
# Circus LED

# Instructions for use in your local language, please visit www.glamox.com



This product contains a spring loaded arm. In order to avoid damage or possible injury, first mount table bracket or floor stand. Insert product and remove protective plastic sleeve or rubber band, and carefully unfold the product.

Use only brackets supplied by Glamox or a Glamox representative. Glamox cannot guarantee the lifetime and functionality if third part accessories are used.



# Circus LED

### General information

This luminaire is intended for use as a general purpose examination luminaire, only for diagnosis, NOT for surgical use. If the product is used during treatment there should be NO contact with the patient. This product is not designed and approved for home use. Optimum working distance between the light source and illuminated object or surface, using a standard lamp, is 28 cm with 3.5D lens and 20 cm with 5D lens.

### Installation

This product contains a spring loaded arm. In order to avoid damage or possible injury, first mount table bracket or floor stand. Insert product into table bracket or floor stand and remove protective plastic sleeve or rubber band, and carefully unfold the product. Place the supply cable so it not will be damaged. Always use enclosed table bracket, optional floor stand.

### Accessories

BRK025205	Trolley *	
SPA025674	Extra weight Trolley	
BRK014904	AH-CLA	
SPD025980	Sp Suction lens 4D	
SPD025979	Sp Suction lens 6D	
SPD026119	Sp Suction lens 10D	

<sup>\*</sup>Trolley must always be used with extra weight

Luxo cannot guarantee the lifetime and functionality if third party accessories are used.

### Cleaning

Regular cleaning of luminaires is essential for optimal lighting. Luminaires are cleaned in a de-energized state. Electrical components and connections should not be exposed to water or moisture. Be aware that LED luminaires are sensitive to electrostatic discharge (ESD). Cleaning intervals are normally consistent with those planned during the project planning. Luminaires can be cleaned with a neutral detergent (pH 7). The detergent is mixed in lukewarm water. The mixture is then applied with a microfiber cloth, sponge or similar. Afterwards, soop residues should be removed using a soft clean microfiber cloth dampened with water. Do not spray cleaning solutions directly onto the luminaires as residual detergent may collect in the cover, reflector or optical components, and be difficult to remove later. Organic solvent based and strongly alkaline detergents should be avoided, as they can damage components in the short and long term. This applies particularly to components made from various plastics. If disinfectant cleaning of light is required, disinfectant detergents should be applied with a sponge or similar.

#### Maintenance

Cleaning of product is the only maintenance needed. No requirements on frequency of cleaning other than when the products get degraded functions on movements or light. There are no parts requiring special inspection or maintenance on the product.

### Spare parts

SPA026011	Cable 3x0.75+/3,0m BS1363A White
SPA026708	Cable 3x0.75+/3,0m Schuko White
SPA026709	Cable 3x18 AWG/3,0m NA White
SPA026706	AC/DC converter 24V class I
SPA026710	Fuse T1.25AH/250V

Discription to exchange spare parts will be supplied upon request to service personell.

#### **Transportation**

The product should be set in transportation mode when moved. Fold upper arm down in parallel with the lower arm, and secure them together with a rubber band or strips.

# Troubleshooting for qualified electrical fitters and other similarly qualified personnel

- Replaces the fuses
  - Remove the lamp from mains supply.
  - Loosen the screw holding the bottom lamp cover
  - Exchange fuses
  - Place bottom cover, and tighten the screw
- Replaces the mains cable
  - Instruction for changing cable will be shipped with the spare part

If there should arise other problems please contact your local Glamox representative

### Classification

Model	Circus LED	
Medical class	Class I	
Protection reliability	Must not exceed 0.5 mA	
Power supply	100-240VAC 50/60 Hz	
Power consumption	Max 40VA	
Protection against risk of explosion	Not protected	
Protection against liquid penetration	Not protected	
Degree of mobility	Mobile mounted on trolley	
Type of approval	MEDICAL	
Safety test in line with	EN60601-1:2012	
EMC test in line with	EN60601-1-2:2014	
Primary fuse	IEC 127-5X20mm, 2xT1.25AH 250V,	
	CSA/UL certified for the North American Market	
Operating life	50000 Hours (L70B50)	
Central illuminance	509 lx at 1 m	
Light field diameter	d10=1256 mm, d50=580mm	
Colour rendering index Ra	91	
Corresponding specific index R9	77	
Correlated colour temperature	3917K	
of radiation emitted CCT		
Chromaticity co-ordinates	X=0.3844, Y=0.3798	
Total irradiance	1,4 W/m²	

### Symbol explanations:



Do not throw away. Electronic waste. The product must be recycled



Self declaration symbol



Approved by Nemko



Attention, read instructions before use



Caution, consult accompanying documents



### Sun protection for illuminated magnifiers

The glass in illuminated magnifiers can if exposed to strong direct sunlight provide a source of unwanted concentrated heat. The product should therefore not be placed in direct sunlight without sun protection being used.



Stand by switch, on/off and dimming of the product.



Applicable only for North American market.

### Warning:

- · Avoid spilling liquid on the product.
- · Have minimum 400 Lux light, when reading the labels on the product
- The switch disengages the low voltage to the lamp only. To disconnect the mains supply, unplug the plug from the socket outlet.
- To avoid risk of electric shock, this equipment must only be connected to a supply main with protective earth.
- Position the product so that it's easy to disconnect the device when the product is used as isolation means.
- · To terminate operation, turn the product off with the switch. For storage, unplug the device and fold the arm together.
- If the light is to bright, dim down the product to an acceptable level.
- The power cable must be supplied by Glamox and only be replaced by a qualified electrical fitter, approved by Glamox.
- · Any repairs of the arm must be performed by Glamox or Glamox approved personnel. The arm contains high tensions springs.
- Do not modify this equipment without authorization of the manufacturer, any changes without authorization will do that approval
  does not apply.
- When abnormal use Glamox declines all responsibilities
- This product complies to IEC/EN 60601-1-2, electromagnetic compatibility for medical devices. Electromagnetic or other interference between this equipment and other devices should not occur. In the event of interference, please move the equipment's apart from each other, minimum 30 cm.
- This ME EQUIPMENT could cause risk of reciprocal interference during specific investigations or treatments.
- The product is not intended for use in areas where there is a risk of explosion.
- Users of this form of lighting should be aware that the manufacturer of the product can only accept liability for the lighting when
  maintenance, repairs or changes are carried out by the manufacturer or by companies which the manufacturer has approved to carry
  out such work, and when components that influence the safety or EMC of the lighting are replaced with original spare parts.
- The RESPONSIBLE ORGANIZATION follows the national requirements (standards and directives) for hygiene and disinfection.

### Disposal

Disposal the product at a special collection centre for recycling of electronic and waste.

### **Environmentally conditions**

#### Transport and storage

Ambient temperature	20° C to 70° C
Moisture content	10 % to 92 % (keep dry)
Atmospheric pressure	500hPa til 1060hPa

#### Operate

Ambient temperature	5° C to 40° C
Moisture content	30 % to 75 %
Atmospheric pressure	to 1060hPa, Max 3000m

# Guidance and manufacturer's declaration – electromagnetic emissions

Circus LED is intended for use in the electromagnetic environment specified below.

The customer or the user of Circus LED should assure that it is used in such an environment.

The document of the document of check LED checks addition that it is document of the chiral method.			
Emission tests	Compliance	Electromagnetic environment – guidance	
RF emission CISPR 11	Group 1	Circus LED uses RF energy only for its internal function. Therefore, its RF emissions are very low and are not likely to cause any interference in nearby electronic equipment.	
RF emission CISPR 11		Circus LED must emit electromagnetic energy in order to perform its intended function. Nearby electronic equipment may be affected.	
RF emission CISPR 11	Class B		
Harmonic emissions IEC 61000-3-2	Class C		
Voltage fluctuations/ flicker emissions IEC 61000-3-3	Complies		
RF emissions CISPR 15	Complies		

### Guidance and manufacturer's declaration - electromagnetic immunity

Circus LED is intended for use in the electromagnetic environment specified below.

The customer or the user of Circus LED should assure that it is used in such an environment.

Immunity tests	IEC 60601 Test level	Compliance level	Electromagnetic environment – guidance
			Portable and mobile RF communications equipment should be used no closer to any part of Circus LED, including cables, than the recommended separation distance calculated from the equation applicable to the frequency of the transmitter.
			Recommended separation distance
Conducted RF IEC 61000-4-6	3 Vrms 150 kHz to 80MHz outside the ISM bands <sup>a</sup>	3 V/m	d = [3.5 / V1]√P
Radiated RF	10 V/m	10 V/m	d = [12 / E1]√P 80 MHz to 800 MHz
IEC 61000-4-3	80MHz to 2.7 GHz	10 V/m	d = [23 / E1]√P 800 MHz to 2.5 GHz
			where P is the maximum output power rating of the transmitter in watts (W) according to the transmitter manufacturer and d is the recommended separation distance in metres (m). <sup>b</sup>
			Field strengths from fixed RF transmitters, as determined by an electromagnetic site survey, should be less than the compliance level in each frequency range.
			Interference may occur in the vicinity of equipment marked with the following symbol:
			$((\bullet))$

NOTE 1: At 80 MHz to 800 MHz, the higher frequency range applies.

NOTE 2: These guidelines may not apply in all situations. Electromagnetic propagation is affected by absorption and reflection from structures, objects and people.

a)

The ISM (industrial, scientific and medical) bands between 150 kHz and 80 MHz are 6,765 MHz to 6,795 MHz; 13,553 MHz to 13,567 MHz; 26,957 MHz to 27,283 MHz; and 40,66 MHz to 40,70 MHz.

h'

The compliance levels in the ISM frequency bands between 150 kHz and 80 MHz and in the frequency range 80 MHz to 2,5 GHz are intended to decrease the likelihood that mobile/portable communications equipment could cause interference if it is inadvertently brought into patient areas. For this reason, an additional factor of 10/3 is used in calculating the recommended separation distance for transmitters in these frequency ranges.

c)

Field strengths from fixed transmitters, such as base stations for radio (cellular/cordless) telephones and land mobile radios, amateur radio, AM and FM radio broadcast and TV broadcast cannot be predicted theoretically with accuracy. To assess the electromagnetic environment due to fixed RF transmitters, an electromagnetic site survey should be considered. If the measured field strength in the location in which Circus LED is used exceeds the applicable RF compliance level above, Circus LED should be observed to verify normal operation. If abnormal performance is observed, additional measures may be necessary, such as reorienting or relocating Circus LED.

٦)

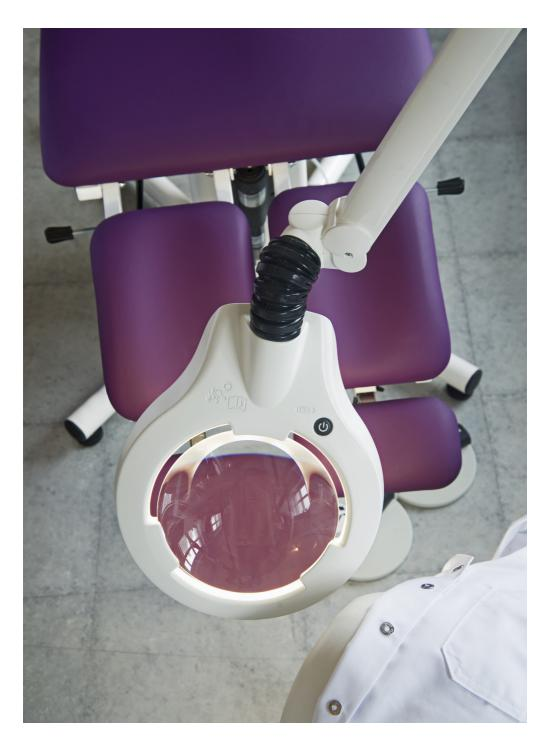
Over the frequency range 150 kHz to 80 MHz, field strengths should be less than  $\lceil \sqrt{1} \rceil$  V/m.

### Guidance and manufacturer's declaration - electromagnetic immunity

Circus LED is intended for use in the electromagnetic environment specified below.

The customer or the user of Circus LED should assure that it is used in such an environment.

IEC 60601 Immunity tests Compliance level Electromagnetic environment – guidance Test level ±8 kV contact ±8 kV contact Floors should be wood, concrete or ceramic tile. Electrostatic discharge ±1.5 kV air ±1.5 kV air If floors are covered with synthetic material, the (ESD) IFC 61000-4-2 relative humidity should be at least 30 %. Electrical fast transient/ ±2 kV for power ±2 kV for power Mains power quality should be that of a typical burst supply lines supply lines commercial or hospital environment. ±1 kV for input/ output lines Surge ±1 kV line(s) to ±1 kV line(s) to Mains power quality should be that of a typical IEC 61000-4-5 lines(s) lines(s) commercial or hospital environment. ±2 kV line(s) to earth ±2 kV line(s) to earth Voltage dips, short <5% UT <5% UT Mains power quality should be that of a typical (>95% dip in UT) commercial or hospital environment. If the user of interruptions and voltage (>95% dip in UT) variations on power for 0.5 cycle for 0.5 cycle Circus LED requires continued operation during supply input lines power mains interruptions, it is recommended that <5% LIT <5% UT Circus LED be powered from an uninterruptible (>95% dip in UT) (>95% dip in UT) power supply or a battery. for 1 cycle for 1 cycle 70% UT 70% UT (30% dip in UT) (30% dip in UT) for 25/30 cycles for 25/30 cycles <0% UT <0% UT (100% interruption (100% interruption in in UT) for 5 sec UT) for 5 sec Power frequency (50/60 30 A/m 30 A/m Power frequency magnetic fields should be at levels characteristic of a typical location in a Hz) magnetic field typical commercial or hospital environment. IFC 61000-4-8 NOTE: UT is the AC mains voltage prior to application of the test level



### Manufactured by:

LUXO

Glamox AS Birger Hatlebakks veg 15 NO-6405 Molde, Norway

